Exterior Paint

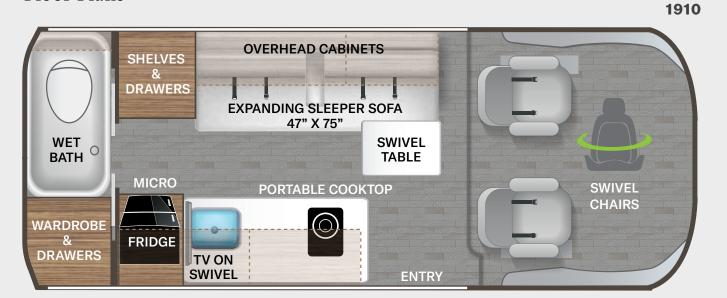


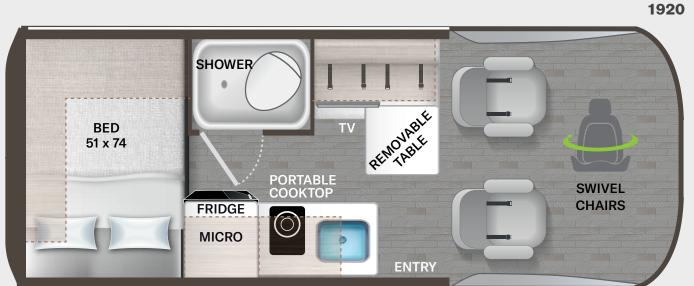




TRANSIT AWD

Floor Plans






AVID

Use your phone's camera to find out more information.

Just scan the code!



Interiors Alpine White II:



Charcoal Fusion II





Featured Highlights

CONSTRUCTION & EXTERIOR

- Transit Trail™ Chassis 3.5L V6 EcoBoost® Turbo Gas Engine, 310-HP & 400-lb.ft. Torque
- · All-Wheel Drive (AWD) System
- Transit Trail™ Grille with Integrated Marker Lamps & Splash Guards with Fender Cladding
- Thule® Lateral Arm Power Patio Awning with Integrated LED Lighting
- · Sliding Door with Opening Window
- · Screen Door for Entryway
- · Rock Slider-Style Steps for Cab & Entry Doors
- Transparent Front Paint Protection
- Black Alloy Wheels & 30.5" Goodyear® Wrangler™ Workhorse All-Terrain Tires
- 3,500-lb. Trailer Hitch with 5-pin Connector

CONSTRUCTION & EXTERIOR OPTIONS

· Bicycle Rack on Rear Door

AUTOMOTIVE & COCKPIT

- SYNC® 4 System with Apple CarPlay® & Android Auto™
- · Blind Spot Assist
- · High Resolution Digital Camera with Reverse & Side Sensing System
- Deluxe Heated/Remote Exterior Mirrors
- · Power Windows & Door Locks
- · Intelleigent Access with Push Button Start
- · Adaptive Cruise Control
- · Tilt & Telescoping Leather Steering Wheel with Audio Buttons to Control Dash Radio
- · Driver and Passenger Air Bags
- · Map Light
- Sun Visors

LaMesaRV.com 800-496-8778

- · 3-Piece Windshield Privacy Shades
- Drink Holders
- Swivel Captain's Chairs
- · Cockpit Floor Mat
- · Driver & Passenger Air Bags

INTERIOR

- Vinyl Flooring
- · Soft Touch Vinvl Ceiling
- Welformed Interior Wall Panels
- Flat Panel Upper Cabinet Doors
- LED Lighting
- Cassette Shades
- Large Opening Side Windows
- · Ball Bearing Drawer Guides
- · Passenger Seat Belts in Select Areas

KITCHEN

- · Single Door Refrigerator
- Single Burner Induction Cooktop
- Microwave Oven
- Solid Surface Kitchen Countertop
- · Stainless Steel Single Bowl Sink with Cover & Single Handle Kitchen Faucet
- Fold-Out Exterior Table
- Kitchen Ceiling Vent 12V Powered with Switch

BEDROOM & BATHROOM

- Pull-Out Sofa Bed (1910)
- Fold-Up Rear Sleeping Area (1920)
- · Power Bath Vent with Wall Switch
- · Shower with Deluxe Curtain
- · Cassette Toilet
- · Rear Screen Door

ENTERTAINMENT

- 24" Smart TV in the Bedroom (1920)
- 22" TV in the Living Area (1910)
- · Electronics Station with HDMI Cable & USB Charging Ports Throughout
- Winegard[®] ConnecT[™] 2.0 WiFi / 4G / Digital TV Antenna
- · Cable TV & HD/DDS Satellite Ready

ELECTRICAL & PLUMBING

- Rapid Camp+® Multiplex Wiring Control
- · 30-amp Shoreline Power Cord
- · Automatic Shoreline Power Transfer Switch
- · Single, Low-profile Roof Air Conditioner
- Re(Li)able™ Power Pack Electrical System- (4) 1,260-Wh Lithium Batteries (5,120-Watt total), 3,000-Watt Pure Sine Inverter & 170-amp Alternator with Auto Engine Start Module
- · 200-watt Solar Charging System
- 12-volt Exterior Solar Connection
- Truma® Combi Eco LP Furnace and Water Heating System
- · Battery Disconnect Switch
- Gravity Water Fill
- · Fresh Water Tank Drain
- · Holding Tanks with Heat Pads
- Exterior Sprayer
- · Sewer Hose
- Exterior LP Connection



WARRAN



P.O. Box 1486, Elkhart, IN 46515 Sales Department: 800.860.5658


















Specifications

out more information. Just scan the code!

	1910	1920
Chassis	Ford® Transit Trail™ AWD	Ford® Transit Trail™ AWD
Gross Vehicle (GVWR)	9,500	9,500
Gross Combined (GCWR)	11,200	11,200
Wheel Base	148"	148"
Exterior Length (w/o ladder)	19'-8"	19'-8"
Exterior Height (w/AC)	10'-2"	10'-2"
Exterior Width (w/o mirrors)	97.4"	97.4"
Interior Height (living area)	79"	79"
Awning Size	10'-0"	10'-0"
Fuel (gal)	31	31
LPG (lbs)	24.7	24.7
Fresh/Waste/Gray Water (gal)	22 / 4.75 / 20	23 / 4.75 / 20
Water Heater (gal)	2.64 (Truma Combi Eco®)	2.64 (Truma Combi Eco®)
Furnace (BTUs)	14,300 (Truma Combi Eco®)	14,300 (Truma Combi Eco®)
Sleeping Capacity	1	2
Hitch Rating (lbs.)	3,500	3,500

For a complete listing of specifications and available features, visit: thormotorcoach.com/talavera



IMPORTANT-PLEASE READ: This brochure reflects product design, fabrication, material, components and specifications at the date of printing, which date is disclosed below. Please visit us online at ThorMotorCoach.com or consult with your selling dealership for the latest in standards, options, specification and technical information. Photographs in the brochure may depict optional equipment or may only be available in certain floor plans. Components, appliances and the chassis may have been manufactured in a calendar year before the vehicle's designated model year. All capacities are approximate. The actual length of the vehicle may differ from that indicated in the brochure due to variances in the manufacturing processes and/or installed components. All dry weights are based on standard model features and do not include optional features or equipment. Component part and appliance manufacturers issue limited warranties covering portions of the vehicle not covered under the limited warranty we issue. Copyright Thor Motor Coach, Inc. © OH 11/10/2023